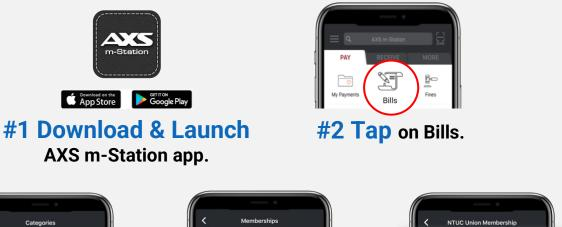
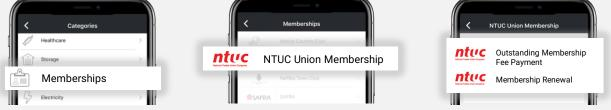
Payment via AXS Mobile App





#3 Select Outstanding Membership Fee Payment.

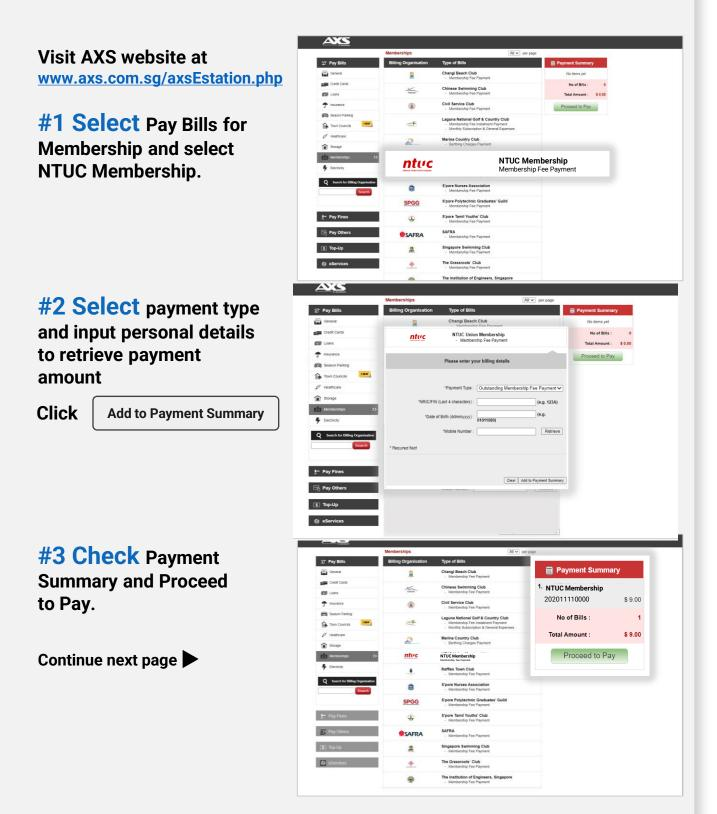
< Account Details Retrieve	Edit Payme	ent Summary Pay Now
NRIC/FIN (Last 4 Characters)	Total Bill(s) 1	Total Amount \$9.00
Date of Birth (ddmmyyyy)	nturc Account No.	
Mobile Number	20	02011110000

#4 Complete the required fields to retrieve your personal details and total amount for payment.

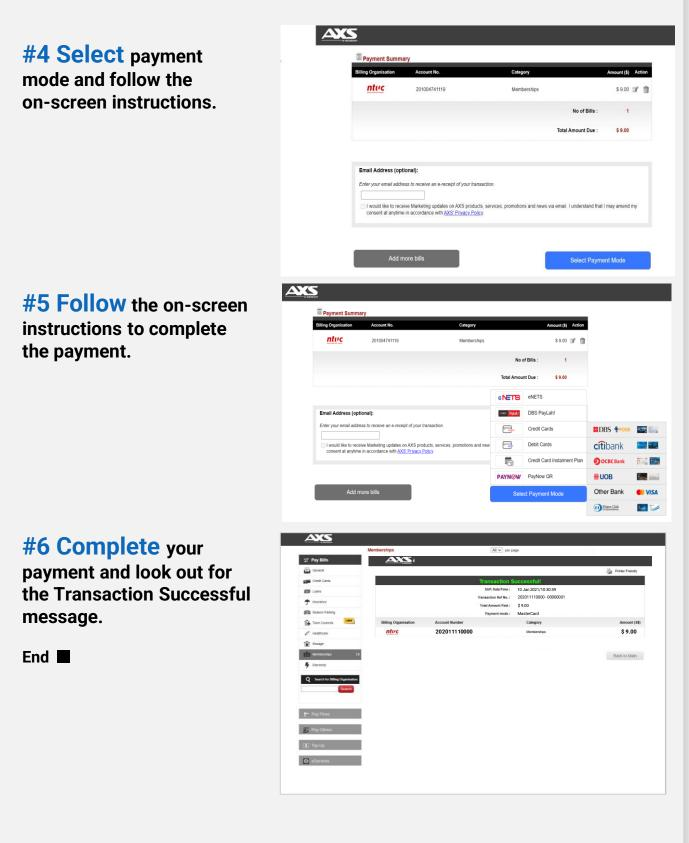
< Payment Mode	e Selection	Average Averag	
tal Bill(s)	Total Amount \$9.00		
ETSPay NETSPay	0	Transaction Successfu	
eNETS eNETS	>	SGP Date/Time 10 Jan 2021/10:3 Transaction No. 202011110000-0	
DBS PayLah!	0	Total Amount Paid \$9.00 Payment Mode eNETS	
Credit Cards	~		

#5 Select payment mode and follow the on-screen instructions. Once you see Transaction Successful, it means payment completed.

Payment via AXS Online



Payment via AXS Online



Payment via AXS Stations

Find your nearest AXS Station Click <u>here</u> to search

#1 Select Memberships under Services.



#2 Select

Outstanding Membership Fee Payment

Or

Membership Renewal

#3 Select

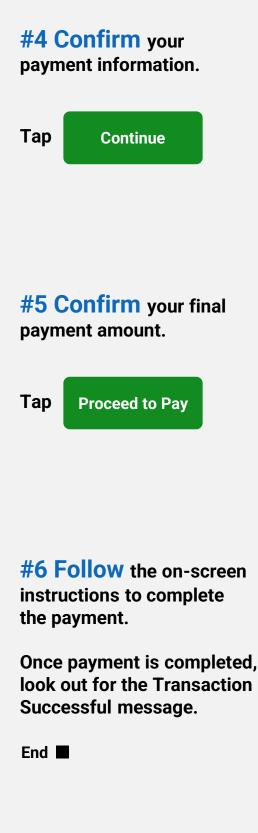
MyNTUC App QR Scan Or Manually input member's details.

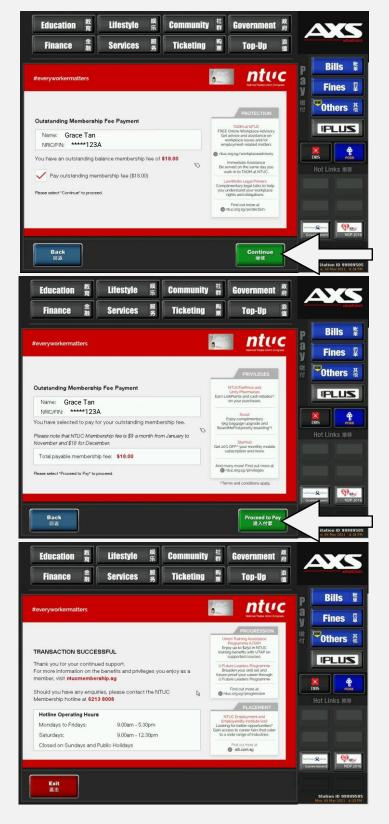
Follow the on-screen instructions to retrieve your payment information.

Continue next page



Payment via AXS Stations





GIRO Set up via AXS Stations (GIRO Application is only available for **DBS Bank**)

#1 Select Membership under Services. ntuc Select **#2 Select GIRO** Application **#3 Select MyNTUC App QR Scan Or Manually input** member's details. Follow the on-screen instructions to continue. Continue next page

